













DATE:16/03/2017

PROCESS: Dehydartion of green chillies.


PROCEDURE:

- 1. For this trial, 1st remove the stem of chillies and use as it is without chopping.
- 2. Take weight before dehydration and note it as initial weight and aarange on tray for dehydration.
- 3. Set temperature of dehydrator at 65°C and make observations.
- 3. During the process, observations are made after every 60 minutes by checking the moisture loss on drying in chillies, by taking weight and by capturing pictures.

TRIAL SETUP:



TRIAL READINGS AND PICTURES:



















After 120 minutes

Weight taken: 153 grams



After 180 minutes

Weight taken: 93 grams



After 240 minutes

Weight taken: 60 grams



After 300 minutes

Weight taken: 48 grams



Weight taken: 45 grams















OBSERVATIONS:

- 1. The process of dehydration is completed at 65°C for 360 minutes as there is so less weight loss after 300 minutes.
- 2. After dehydration, the colour of chillies get down to somewhat greenish brown and also texture becomes crispy.
- 3. The total weight loss in chillies is 302 grams, i.e., out off 347 grams only 45 grams remain.
- 4. It shows approximately 87% weight loss of chillies in 360 minutes, i.e., in 6 hours at 65°C.
- 5. Following are the before and after pictures of dehydration process.







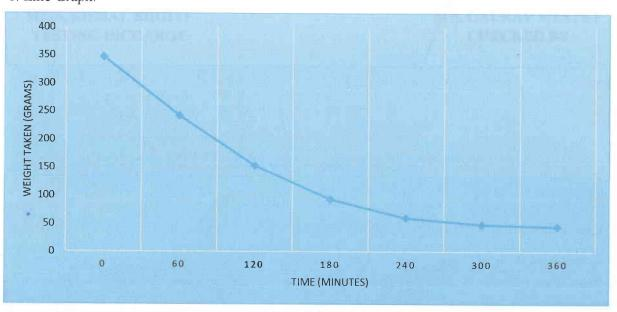
After Dehydration

LINE GRAPH AND BAR DIAGRAM SHOWING MOISTURE LOSS ON DRYING:

Following presentation of line graph and bar diagram illustrates the moisture loss on drying in the chillies by showing weight taken againest different intrervals of time.

The line graph shows the weight of chillies decreases over the period of time interval and in bar diagram, the numbers on bar indicates the weight of chillies taken at that time interval.

1. Line Graph:



THIS IS THE PROPRIETARY OF KERONE ENGINEERING SOLUTION AND IS FOR THE SOLE USE OF THE IDENTIFIED PROJECT. ANY UNAUTHORIZED USE, DISCLOSURE, COPYING AND ANY OTHER MEANS OF DUPLICATION IS PROHIBITED. AS PER COPYRIGHT ACT







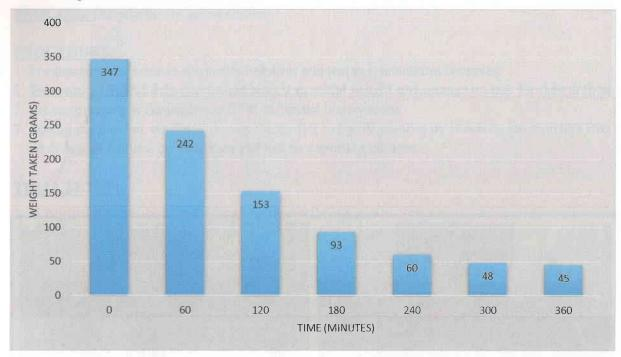








2. Bar Diagram:



KKomal

MISS. KOMAL BHOITE TESTING INCHARGE

MR. GAURAV MESTRY CHECKED BY